


netCommons	net Commons	net Commons
netCommons	net Commons	net Commons
net Commons	net Commons	net Commons



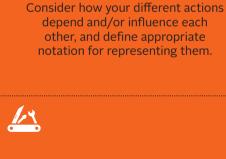
#### **TRANSLATION** Consider the need for translations in language and concepts between members of the team and between the team and the community.

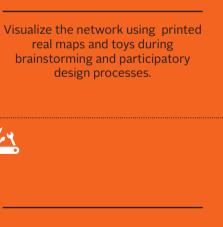


**SHORTCUTS** Creative ways to feel gaps


# **NOTATION**

**VISUALIZATION** 





of skills or resources for a successful project.





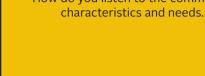
net Commons	net Commons	net Commons
net Commons	net Commons	net Commons
net Commons	net Commons	net Commons



#### **COMMUNITY ENGAGEMENT** Events and processes will help to engage the community

in the design of the applications.







### **TRUST BUILDING**

Tangible ways through which your local network, infrastructure and applications are made visible in the ground.

**NETWORK** 

**VISUALIZATION** 

**LEARNING** 

Have you reserved enough time

for training the community

in new concepts?

# **SPACE**

Show who you are and be engaged,

to be trusted

**INFRASTRUCTURE** 

RUNNING THE SPACE Governance mechanisms and processes that guarantee the

sustainability of the spaces and

their proper functioning.

**DEDICATED SPACES** Permanent or temporal locations where someone can learn about the community network and its local applications, meet in person the people behind the project, and become part of it.

Internal and external design of the space, tools to facilitate interactions, and artefacts to communicate the selected framing and overall identity of the network.

netCommons	net Commons	net Commons
net Commons	net Commons	net Commons
net Commons	net Commons	net Commons

### **HYBRID INTERACTIONS**

Links between the digital and the physical through displays and other visualizations of online interactions combined with face2face gatherings.

#### **APPLICATION** Continuous design for user

experience, needs, and appropriation in the core functionality offered by your local application.

## **SOFTWARE DEVELOPMENT**

A realistic plan for the deployment of different versions of the software application, including a Minimum Viable Product

# **ADMINISTRATION**

Making things easy and flexible for the administrator is the key ingredient of a local application for Community Networks.

## **CURATION**

Online spaces, like physical ones, need presence and curation. No one will use your application if you are not "there".

#### **CONTINUOUS FEEDBACK** The users of the software should be encouraged and facilitated to send

you feedback on issues and feature requests, which can both help you improve the functionality but also reveal their needs and priorities.

**PROJECT IDENTITY** Permanent or temporal locations where someone can learn about the community network and its local applications, engage in learning and participatory

process, and meet in person the people behind the project.

COMMUNICATION Share your project's objectives and results.

# **ORGANIZATION**

working on the right tasks

Make sure the right people are

net Commons	net Commons	net Commons
net Commons	net Commons	net Commons
net Commons	net Commons	net Commons

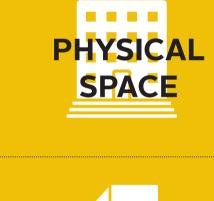




your project.

to find complementary funding for





COMMUNITY





net Commons	net Commons	net Commons
net Commons	net Commons	net Commons
net Commons	net Commons	net Commons